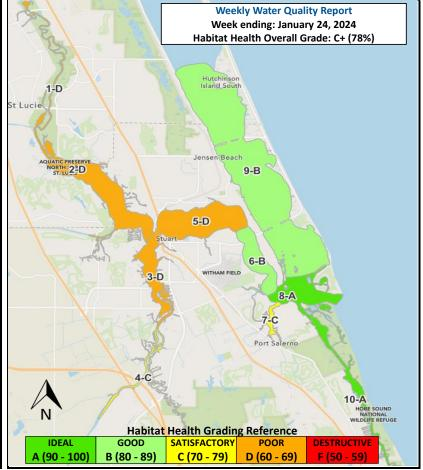
Weekly Water Quality Report

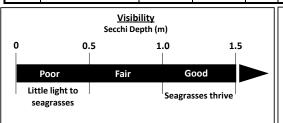
Data on water quality to assess habitat health in the St. Lucie Estuary and southern Indian River Lagoon is collected and provided by volunteers for the Florida Oceanographic Society's Water ecoSystem Surveys (FLOWSS) community science program. For more information, past reports, or to support our water quality monitoring, visit www.floridaocean.org/water-quality






Reporting Week: January 18, 2024 to January 24, 2024								
HABITAT HEALTH OVERALL GRADE		score 78%		GRADE C+		SATISFACTORY		
Zone	Location	# of Reports	Water Temp. (°C)	рН	Secchi Visibility (m)	Salinity (ppt)	Dissolved Oxygen (mg/L)	Score Grade Status
1	Winding North Fork	1	17	7.4	0.7 Fair	0.0 Poor	7.4 Good	66% _D
2	North Fork	4	20	7.8	1.0 Fair	6.3 Poor	7.9 Good	66% _D
3	South Fork	4	16	7.9	0.7 Fair	7.8 Poor	7.2 Good	66% D
4	Winding South Fork	3	20	7.7	0.7 Fair	1.3 Fair	5.9 Good	76% C
5	Wide Middle River	4	19	7.7	0.7 Fair	10.8 Poor	6.9 Good	66% _D
6	Narrow Middle River	4	19	8.0	1.2 Good	21.8 Fair	7.7 Good	87% B
7	Manatee Pocket	3	17	7.7	1.0 Good	18.3 Poor	6.5 Good	77% C
8	Inlet Area	4	21	8.2	1.2 Good	31.8 Good	6.6 Good	97% A
9	Indian River Lagoon	7	18	8.1	0.9 Fair	33.7 Good	6.8 Good	87% B
10	Intracoastal Waterway South	2	16	8.2	1.2 Good	32.5 Good	7.1 Good	97% A







<u>Salinity</u> Measured in parts per thousand (ppt)								
Zone	Poor	Fair	Good					
1 & 4	< 1 or > 15	1 - 2 or 8 - 15	2 - 8					
2 & 3	< 10	10 – 15 or > 25	15 - 25					
5	< 15	15 - 20	> 20					
6	< 20	20 - 25	> 25					
7	< 20	20 – 27.5	> 27.5					
8, 9, & 10	< 25	25 - 30	> 30					

Disclaimer: The data found on this report is collected by citizen scientists who volunteer their time and effort for the FOS FLOWSS program. Although the data is screened, it comes with no warranties regarding the completeness, accuracy or reliability and is intended for educational and outreach use only. This map is not to be used to indicate current bacteria levels, nutrient levels, or the presence of harmful algae blooms. For up to date information on bacteria levels, visit the Florida Health Beaches Program (www.floridahealth.gov/environmental-health/beach-water-quality). For up to date information on nutrients levels, visit ORCA Kilroy (http://api.kilroydata.org/public/) or HBOI LOBO (www.irlon.org/?health).