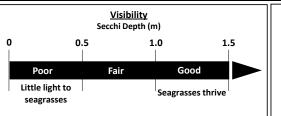

Weekly Water Quality Report

Data on water quality to assess habitat health in the St. Lucie Estuary and southern Indian River Lagoon is collected and provided by volunteers for the Florida Oceanographic Society's Water ecoSystem Surveys (FLOWSS) community science program. For more information, past reports, or to support our water quality monitoring, visit www.floridaocean.org/water-quality



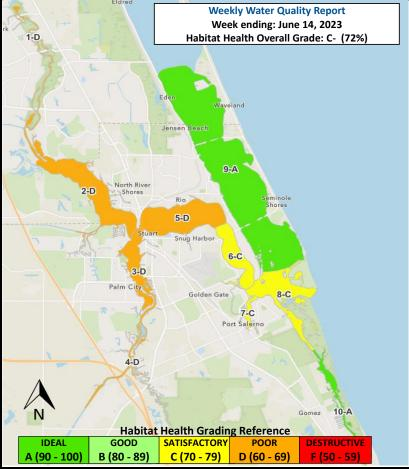
Reporting Week: June 8, 2023 to June 14, 2023								
HABITAT HEALTH OVERALL GRADE		score 72%		GRADE C -		SATISFACTORY		
Zone	Location	# of Reports	Water Temp. (°C)	рН	Secchi Visibility (m)	Salinity (ppt)	Dissolved Oxygen (mg/L)	Score Grade Status
1	Winding North Fork	4	28	7.4	0.8 Fair	0.1 Poor	4.4 Fair	61% D
2	North Fork	4	29	7.5	0.9 Fair	3.8 Poor	4.6 Fair	61% D
3	South Fork	5	29	7.8	0.6 Fair	7.2 Poor	4.5 Fair	61% D
4	Winding South Fork	4	29	7.3	0.7 Fair	0.5 Poor	3.0 Fair	61% D
5	Wide Middle River	4	29	7.6	0.7 Fair	11.5 Poor	4.0 Fair	61% D
6	Narrow Middle River	3	30	8.1	1.1 Good	18.3 Poor	5.9 Good	77% C
7	Manatee Pocket	3	30	7.6	1.1 Good	15.7 Poor	5.3 Good	77% C
8	Inlet Area	3	28	8.2	0.8 Fair	26.3 Fair	5.2 Good	76% C
9	Indian River Lagoon	7	29	8.0	1.6 Good	31.1 Good	4.7 Fair	92% A
10	Intracoastal Waterway South	2	31	7.7	1.2 Good	30.5 Good	4.7 Fair	92% A











<u>Salinity</u> Measured in parts per thousand (ppt)								
Zone	Poor	Fair	Good					
1 & 4	< 1 or > 15	1 - 2 or 8 - 15	2 - 8					
2 & 3	< 10	10 – 15 or > 25	15 - 25					
5	< 15	15 - 20	> 20					
6	< 20	20 - 25	> 25					
7	< 20	20 - 27.5	> 27.5					
8, 9, & 10	< 25	25 - 30	> 30					

Disclaimer: The data found on this report is collected by citizen scientists who volunteer their time and effort for the FOS FLOWSS program. Although the data is screened, it comes with no warranties regarding the completeness, accuracy or reliability and is intended for educational and outreach use only. This map is not to be used to indicate current bacteria levels, nutrient levels, or the presence of harmful algae blooms. For up to date information on bacteria levels, visit the Florida Health Beaches Program (www.floridahealth.gov/environmental-health/beach-water-quality). For up to date information on nutrients levels, visit ORCA Kilroy (http://api.kilroydata.org/public/) or HBOI LOBO (www.irlon.org/?health).