## **Weekly Water Quality Report**

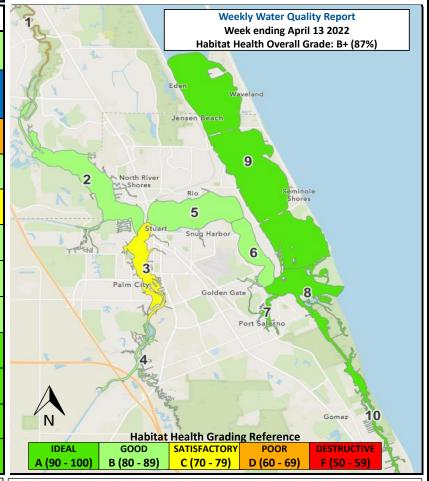
Data on water quality to assess habitat health in the St. Lucie Estuary and southern Indian River Lagoon is collected and provided by the Florida Oceanographic Society's Water Quality Understanding Estuary System Trends (WaterQUEST) program. For more information, past reports, or to support our water quality monitoring, visit <a href="https://www.floridaocean.org/water-quality">www.floridaocean.org/water-quality</a>

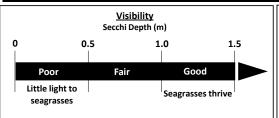



## WATERQUEST

WATER QUALITY UNDERSTANDING ESTUARY SYSTEM TRENDS FLORIDA OCEANOGRAPHIC SOCIETY

Reporting Week: April 7 - April 13 2022									
HABITAT HEALTH OVERALL GRADE		SCORE <b>87%</b>		GRADE <b>B</b> +		STATUS GOOD			
Zone	Location	# of Reports	Water Temp. (°C)	рН	Secchi Visibility (m)	Salinity (ppt)	Dissolved Oxygen (mg/L)	Score Grade Status	
1	Winding North Fork	2	19	7.4	0.8 Fair	0 Poor	5.8 Fair	66% <sub>D</sub>	
2	North Fork	5	23	8.1	0.8 Fair	18 Good	5.9 Good	87% B	
3	South Fork	5	22	8.0	0.6 Fair	18 Fair	6.2 Good	<b>76%</b> C	
4	Winding South Fork	5	24	7.8	1.0 Fair	5 Good	4.8 Fair	81% B	
5	Wide Middle River	5	23	8.0	0.6 Fair	26 Good	5.4 Good	87% B	
6	Narrow Middle River	4	24	8.1	0.8 Fair	29 Good	5.5 Good	87% B	
7	Manatee Pocket	3	24	8.2	1.1 Good	28 Good	6.0 Good	97% A	
8	Inlet Area	4	25	8.3	1.3 Good	35 Good	5.5 Good	97% A	
9	Indian River Lagoon	6	22	8.1	1.4 Good	36 Good	5.9 Good	97% A	
10	Intracoastal Waterway South	3	20	7.6	1.4 Good	39 Good	3.6 Fair	92% A	







<u>Salinity</u> Measured in parts per thousand (ppt)								
Zone	Poor	Fair	Good					
1 & 4	< 1 or > 15	1 - 2 or 8 - 15	2 - 8					
2 & 3	< 10	10 – 15 or > 25	15 - 25					
5	< 15	15 - 20	> 20					
6	< 20	20 - 25	> 25					
7	< 20	20 - 27.5	> 27.5					
8, 9, & 10	< 25	25 - 30	> 30					

Disclaimer: The data above indicates changes in water quality parameters to evaluate habitat health. This map is not to be used to indicate current bacteria levels, or the presence of harmful algae blooms. For up to date information on bacteria levels, visit the Florida Health Beaches Program (www.floridahealth.gov/environmental-health/beach-water-quality). For up to date information on nutrients levels, visit ORCA Kilroy (http://api.kilroydata.org/public/) or HBOI LOBO (www.irlon.org/?health).

For up to date information about algae blooms, visit the Florida DEP's algae bloom dashboard (www.floridadep.gov/algalbloom).